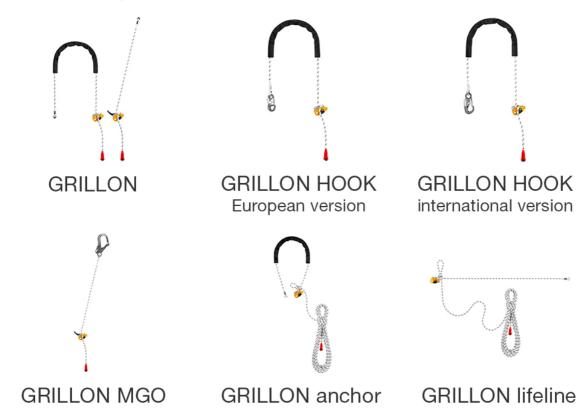
# SICHERHEITSWARNUNGEN: AUFRUF ZUR KONTROLLE DER GRILLON

Petzl requests the inspection of certain GRILLON products following the detection of ropes mounted incorrectly in the rope adjuster of recently produced GRILLON products. In such a case, the product does not perform its blocking function, which can result in a risk of injury. Please immediately stop sales and use of GRILLON products manufactured between October and December 2023, and follow the inspection procedure described below.

4 JANUAR 2024 LAUFENDE AKTIONEN


Last update: 4th January 2024



How do I know if I need to inspect my product?

1) Identify your product marking.

Depending on the product, it may be marked on the plastic sleeve of the free strand or on the rope label.



If your product has a "label marking", it is not in the scope of this request for inspection.

If your product has a "plastic sleeve marking", proceed to the next step.

## 2) Check the manufacturing date of your product.



Your product was manufactured before October 2023 or after December 2023: your product is out of the scope of this request for inspection.

Your product was manufactured in October, November or December 2023 :

1. Use the Excel tool below to find out if your product or box of products needs to be inspected:

Download Excel file

The list of batches to be inspected is also available in the file below:

Download pdf file

2. If your product needs to be inspected, carry out the inspection described below.

## What visual inspection should be carried out?

The rope installation direction is indicated by the markings on the moving side plate:







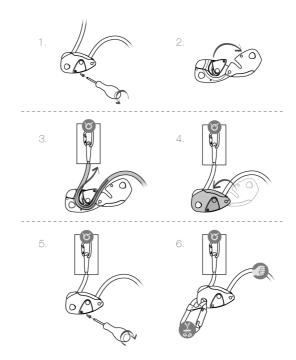
✓ Your product is not affected. You may resume using and selling this product in accordance with its technical notice.

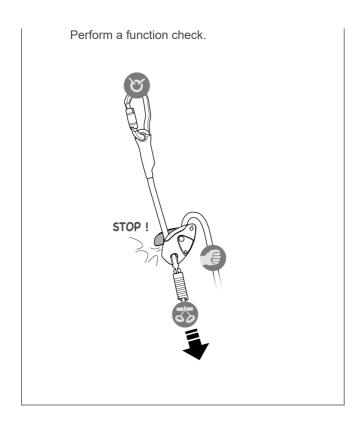


## X Non compliant result:

## Do not use this product.

Proceed by re-installing the rope correctly, following the procedure below:





If you have any questions or doubts, contact your local Petzl after-sales service via the contact form.

FAQ
Which references are concerned by this request for inspection?

Product	Photo	References
GRILLON Adjustable lanyard for work positioning		L052AA00 L052AA01 L052AA02 L052AA03 L052AA04 L052AA05 L052AA06 L052AA07

Product	Photo	References
GRILLON HOOK Adjustable work positioning lanyard with HOOK connector - European version		L052BA00 L052BA01
GRILLON HOOK Adjustable work positioning lanyard with HOOK connector - International version		L052CA00 L052CA02 L052CA03
GRILLON MGO Adjustable work positioning lanyard with MGO connector		L052DA00

Product	Photo	References
<b>GRILLON</b> Quick adjustment anchor		L052AA00 L052AA01 L052AA02 L052AA03
GRILLON Temporary horizontal lifeline		L052AA03 L052AA04 L052AA05 L052AA06

## My product is marked on a gray plastic sleeve instead of a red one. Is this normal?

This is a black GRILLON product. In this case, the sleeve is not red but smoked gray. Refer to this marking to identify if your product is in the scope of this request for inspection.

#### How many products affected have been detected?

As of January 2, 2024, 8 products have been detected, in a single manufacturing batch.

## Have there been any injuries with the products affected?

As of January 2, 2024, no injuries have been reported.

## I received a GRILLON product with a green sticker on my product bag. What does this mean?

Petzl has inspected GRILLON products concerned by this request and has identified them with a green sticker on the bag.